IDENTIFYING THE CORRECT REPLACEMENT HEAD GASKET FOR CERTAIN REMANUFACTURED ENGINES—SERVICE TIP

TSB 06-18-16

FORD:

1999-2006 Mustang, Mustang, Mustang,

Mustang, Mustang, Mustang

2000-2005 Thunderbird

2001-2005 Taurus

2001-2006 Crown Victoria, Crown Victoria

2005 Five Hundred, Freestyle

1997-2005 Expedition

1997-2006 E-Series, Explorer, F-150,

F-Super Duty

1999-2003 Windstar

1999-2004 F-53 Motorhome Chassis

2000-2005 Excursion

2001-2003 Explorer Sport

2001-2005 Escape, Escape,

Explorer Sport Trac, Ranger

2004-2005 Freestar, Freestar

2006 F-53 Motorhome Chassis

LINCOLN:

2000-2006 Lincoln LS

2001-2002 Continental

2001-2006 Town Car

1998-2004 Navigator, Navigator

2003-2004 Aviator

2006 Mark LT

MERCURY:

2001 Cougar

2001-2005 Sable

2001-2006 Grand Marquis

2003-2004 Marauder

2005 Montego

1997-2006 Mountaineer

2004-2005 Monterey

2005 Mariner

ISSUE

On various vehicles when servicing the head gasket on certain Ford remanufactured engines, it is critical to determine the type of remanufactured engine that is being serviced, in order to identify the correct replacement gasket.

ACTION

Follow the Service Procedure to help identify if the vehicle is equipped with a STD (for originally equipment level thickness head gasket) or OVR (for oversized service level thicker head gasket) remanufactured engine when replacing a head gasket.

SERVICE PROCEDURE

Use this TSB to help identify if the vehicle is equipped with a STD or OVR remanufactured engine when replacing a head gasket. This will ensure that you obtain the proper head gasket (thicker for OVR-oversized) for the engine you are repairing, as the engine may have milled engine block deck, milled cylinder head deck, or an over sized bore in the cylinders. This information will be needed when ordering parts. The parts catalogs already reflect the correct service numbers, as long as this additional information is available.

For certain remanufactured engines, the long block assembly will be uniquely identified with a build date, reman code, service part number, and serial number. This metal tag will be marked with STD, or with OVR (Figures 1-6).

WARRANTY STATUS: Information Only

NOTE: The information in Technical Service Bulletins is intended for use by trained, professional technicians with the knowledge, tools, and equipment to do the job properly and safely. It informs these technicians of conditions that may occur on some vehicles, or provides information that could assist in proper vehicle service. The procedures should not be performed by "do-it-yourselfers". Do not assume that a condition described affects your car or truck. Contact a Ford, Lincoln, or Mercury dealership to determine whether the Bulletin applies to your vehicle. Warranty Policy and Extended Service Plan documentation determine Warranty and/or Extended Service Plan coverage unless stated otherwise in the TSB article. The information in this Technical Service Bulletin (TSB) was current at the time of printing. Ford Motor Company reserves the right to supercede this information with updates. The most recent information is available through Ford Motor Company's on-line technical resources.

TSB 06-18-16 (Continued)

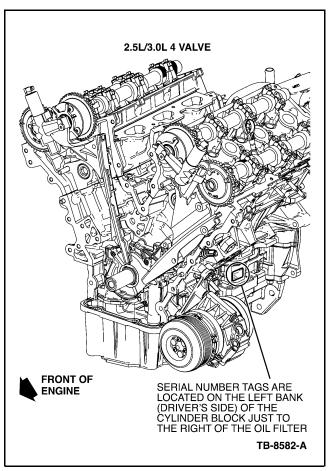


Figure 1 - Article 06-18-16

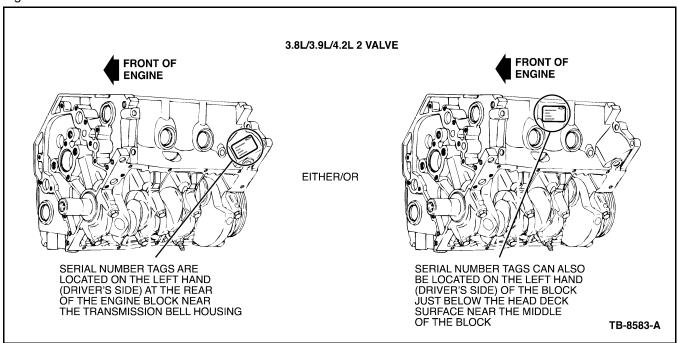
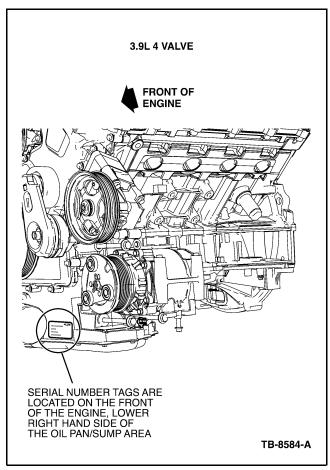


Figure 2 - Article 06-18-16

TSB 06-18-16 (Continued)





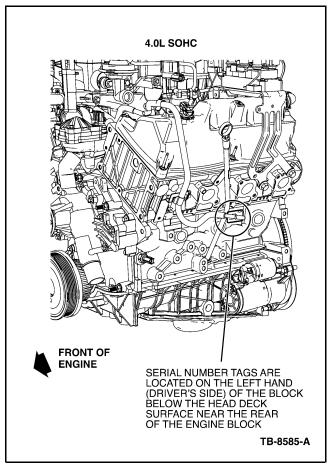


Figure 4 - Article 06-18-16

TSB 06-18-16 (Continued)




Figure 5 - Article 06-18-16

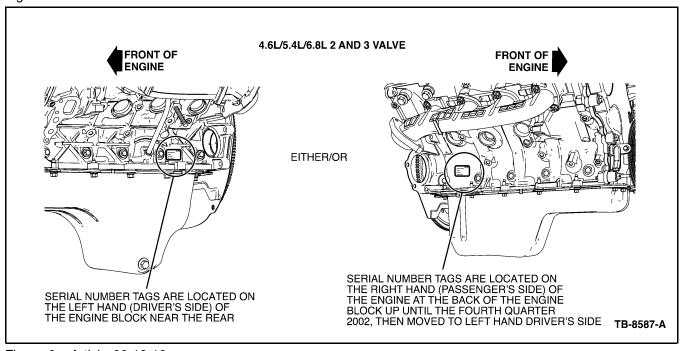


Figure 6 - Article 06-18-16